

Topic:

Browser Settings for Saving PDF's from the eCourts Case Jacket

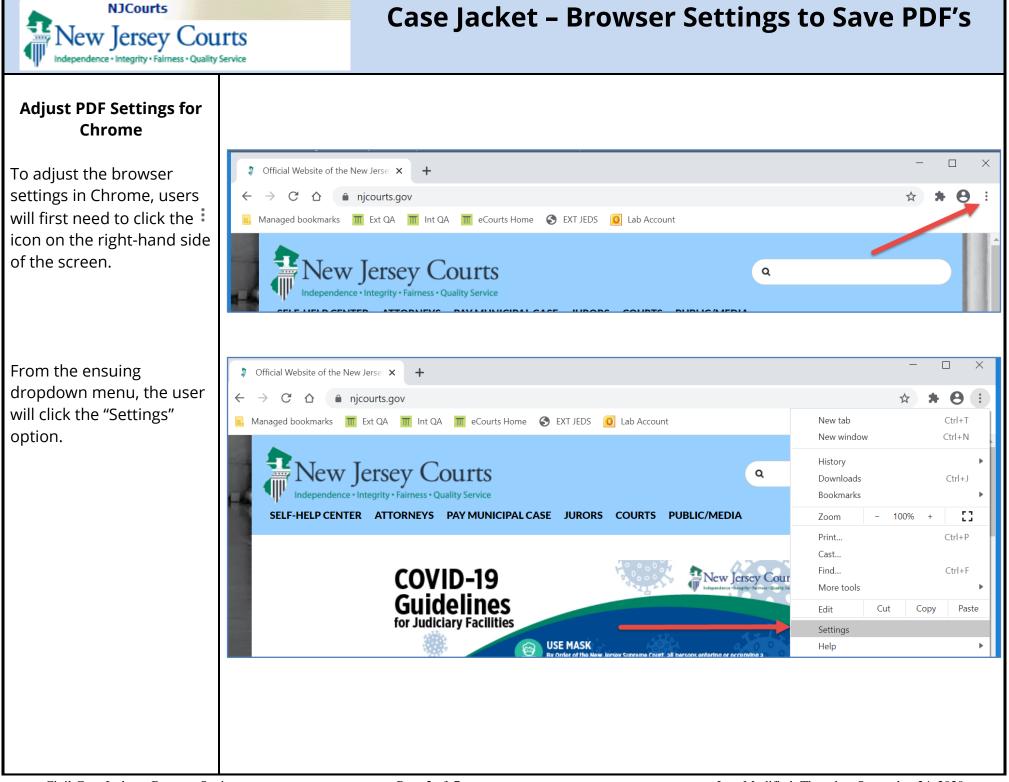
Summary: This guide will provide an overview of how to adjust certain browser settings, so that PDF's can be viewed and downloaded.

This Guide is for: Users

who can view PDF's from the eCourts case jacket, but who cannot currently save/download them in PDF format.

Table of Contents

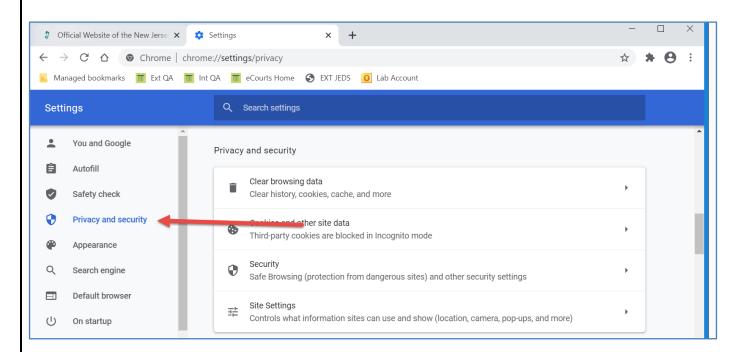
Adjust PDF Settings for Chrome	. 2
Adjust PDF Settings for Firefox	. 6





From the Settings menu, the user will select the "Privacy and security" option.

From the "Privacy and security" menu, the user will identify the "Site Settings" option and click the arrow on the righthand side of the row.



Setti	ngs	۹	Search settings				
•	You and Google	9	Chrome can help keep you safe from data breaches, bad extensions, and more Check now				
Ê	Autofill						
9	Safety check	iety check Privacy and security					
•	Privacy and security	Ť.	Clear browsing data				
۲	Appearance	_	Clear history, cookies, cache, and more				
Q	Search engine	٩	Cookies and other site data Third-party cookies are blocked in Incognito mode				
	Default browser	•	Security				
Ċ	On startup	Ø	Safe Browsing (protection from dangerous sites) and other security settings				
Advan	ced 🔺		Site Settings Controls what information sites can use and show (location, camera, pop-ups, and more)				
₼							



From the "Site Settings" menu, the user will need to scroll down the screen to locate the "Additional content settings" option and then expand that section.

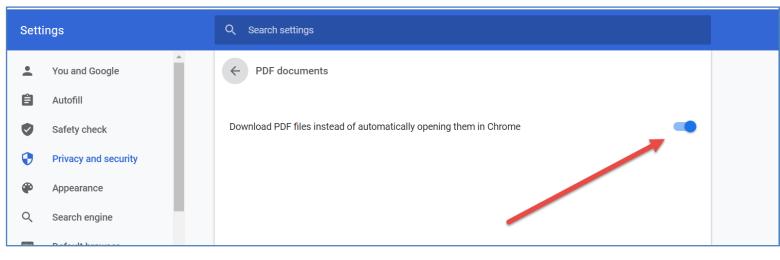
From the "Additional content settings" menu, the user can click the "PDF documents" option.

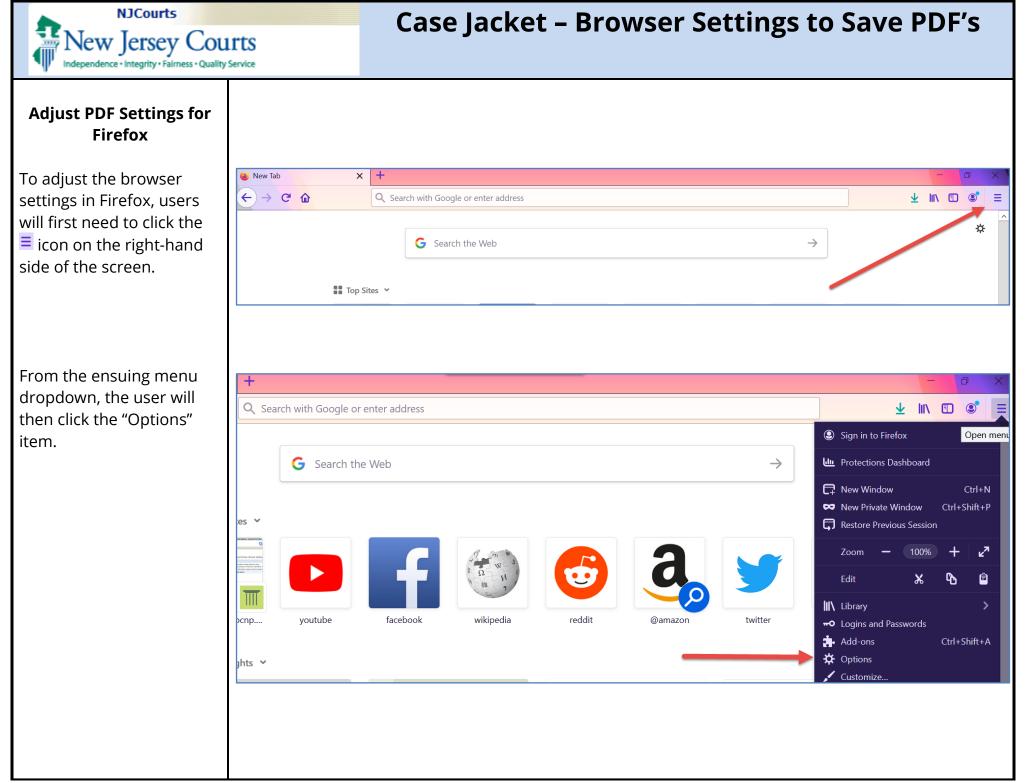
Setti	ngs	Q :	Search settings		
•	You and Google	v	Third-party cookies are blocked in Incognito mode	,	Í
Ê	Autofill	<>	JavaScript Allowed	•	
0	Safety check	*	Flash	Þ	
•	Privacy and security		Block sites from running Flash	r	
۲	Appearance		Images Show all	۲	1
Q 	Search engine	Z	Pop-ups and redirects	•	
	Default browser		Blocked		
ባ	On startup	Addi	tional content settings	~	
Advar	nced				

Settings		Q s	earch settings		
💄 You and	Google	Additi	ional content settings	^	^
â Autofill		•	Sound Allow sites to play sound	•	
Safety of	heck		Ads		
Privacy	and security		Blocked on sites that show intrusive or misleading ads	•	1
Appear	ince	Q	Zoom levels	•	
Q Search	engine				
🗐 Default	browser	PDF	PDF documents	, -	
() On star	up	Ţ	Protected content	•	
Advanced	•				
	•		Insecure content	•	-



Lastly, from the "PDF documents" menu, the user can toggle the button to the right. Once that update is made, the browser will now open all documents from the eCourts Case Jacket directly in PDF format, which will allow the user to view and save those files without issue.





NJCourts New Jersey Courts Independence - Integrity - Fairness - Quality Service

Case Jacket – Browser Settings to Save PDF's

From the "General" menu, the user will need to scroll down the screen until the "Applications" section appears. From this menu, the user can then update the PDF settings for the browser.

By clicking the arrow on the right-hand side of the row, the user can select which application they wish the system to utilize when opening PDF's. Once that update is made, the browser will now open all documents from the eCourts Case Jacket based off the settings selected, which should allow the user to view and save those files without issue.

